



ABOUT ARTICOLO

Articolo is a design studio that reveres the ephemeral nature of light through a commitment to artisanal craft and quality workmanship. With showrooms in Melbourne Australia and New York City, with Los Angeles to follow, the studio reflects founder and creative director Nicci Kavals' passion for the textural spirit of light; producing works that are internationally regarded for a contemporary, yet enduring aesthetic and the luxurious pairing of materials.



NICCI



NICCI KAVALS

An influential design force for more than 25 years, Nicci Kavals is a designer driven by intuition, with a process that embodies an innate sense of unrestrained freedom.

Inspired by her singular vision to explore the ephemeral nature of light, every Articolo collection reflects Nicci's fascination with cultivating light, believing in its beauty and the role it plays in shaping mood and moment.

Nicci's vision is ever evolving, working alongside a global network of makers to craft pieces with true artisanal materiality and a distinctive design language.





OUTDOOR LIGHTING COLLECTION - PAGES 94-113



am Kane Architecture. Timothy Kaye Photograph



INDOOR COLLECTION

Articolo Indoor collections honour simplicity of form and materiality, creating an enduring, timeless aesthetic. Imbuing each design with soulful poeticism, we elevate lighting with a design philosophy characterised by subtlety, proportion and a luxurious pairing of materials.

When lit, Articolo's sophisticated forms cast orchestral movement in an unparalleled play of light, harmonising with the surrounding interior while embodying both a sculptural and functional purpose.





DOMI

Domi exemplifies grace through its contemporary elongated bell form and weightless suspension.

WALL SCONCE



AVAILABLE FINISHES


FITTING

Brass Mid Bronze (pictured) Satin Nickel Black Electroplate White Powder Coat Graphite Powder Coat

SHADE COLOUR

Clear (pictured) Grey Snow Smoke Drunken Emerald Please visit articolostudios.com for finish references by collection.





DUO

Duo reflects the essence of duality in a contemporary spherical fusion of transparent clear and earthy muted hues.

WALL SCONCE ON KICK



AVAILABLE FINISHES


FITTING

- Brass Mid Bronze(pictured)
- Satin Nickel
- Black Electroplate White Powder Coat
- Graphite Powder Coat

SHADE COLOURS

- Grey and Clear (pictured) Smoke and Clear
- Please visit articolostudios.com for finish references by collection.





ECLIPSE

Referencing a design language of earlier decades, Eclipse resonates with timeless contemporary clarity.

WALL SCONCE SHORT



AVAILABLE FINISHES

FITTING

Anodised Black (pictured Custom Finishes Available on Request

SHADE COLOURS

Clear Smoke Grey (pictured) Clear and White Please visit articolostudios.com for finish references by collection.

WALL SCONCE TALL



AVAILABLE FINISHES

FITTING

Anodised Black (pictured) Custom Finishes Available on Request

SHADE COLOURS

- Grey Smoke
- Drunken Emerald
- Clear and White
- 2/3 Smoke Frost
- 2/3 Grey Frost (pictured)





FINI

Fini's tumbled surface provides a nuanced light refraction which appears animated in its luminescence.



AVAILABLE FINISHES

FITTING


Brass Mid Bronze (pictured) Satin Nickel Black Electroplate

SHADE COLOURS

Clear

Please visit articolostudios.com for finish references by collection.





FIZI

Fizi's mesmerizing explosion of bubbles are suspended in champagne-like effervescence.



WALL SCONCE ON ROUND



AVAILABLE FINISHES

FITTING

Brass (pictured) Mid Bronze Satin Nickel Black Electroplate White Powder Coat Graphite Powder Coat

WALL SCONCE ON FLAT



AVAILABLE FINISHES

FITTING

Brass (pictured) Mid Bronze Satin Nickel Black Electroplate White Powder Coat Graphite Powder Coat

WALL SCONCE ON KICK



AVAILABLE FINISHES

FITTING

Brass (pictured) Mid Bronze Satin Nickel Black Electroplate White Powder Coat Graphite Powder Coat Please visit articolostudios.com for finish references by collection.

STILTS WALL SCONCE



AVAILABLE FINISHES

FITTING

Brass (pictured) Mid Bronze Satin Nickel Black Electroplate

ARM INLAY

Latte Leather Nacy Leather Black Leather



DOUBLE BALL WALL SCONCE WITH KICK



AVAILABLE FINISHES

FITTING Brass Mid Bronze (pictured) Satin Nickel Black Electroplate White Powder Coat Graphite Powder Coat

AVAILABLE FINISHES

FITTING Brass Mid Bronze (pictured) Satin Nickel Black Electroplate White Powder Coat

Graphite Powder Coat

PENDANT SINGLE BALL



AVAILABLE FINISHES

FITTING

Brass (pictured) Mid Bronze Satin Nickel Black Electroplate White Powder Coat Graphite Powder Coat

20/21

PENDANT TRIPLE BALL

AVAILABLE FINISHES

FITTING

- Brass (pictured)
- Mid Bronze
- Satin Nickel
- Black Electroplate
- White Powder Coat
- Graphite Powder Coat



FIZI SLAB WALL SCONCE



AVAILABLE FINISHES

FITTING

Brass (pictured) Mid Bronze Satin Nickel Black Electroplate

Note: Slab available in additional shade colours. See Slab collection on page 68/69.

AVAILABLE FINISHES

FIZI SLAB PENDANT

- FITTING Brass (pictured) Mid Bronze Satin Nickel
- Satin Nickel Black Electroplate

Note: Slab available in additional shade colours. See Slab collection on page 68/69. TABLE LAMP SHORT



AVAILABLE FINISHES

FITTING

Brass Mid Bronze (pictured) Satin Nickel

STONE FINISH Marble

Travertine (pictured)

FLEX CORD

Black White Natural Linen (pictured) Mid Grey Linen Black and White Please visit articolostudios.com for finish references by collection.

TABLE LAMP TALL

AVAILABLE FINISHES

FITTING

Brass Mid Bronze (pictured) Satin Nickel

STONE FINISH

Marble Travertine (pictured)

FLEX CORD

Black

- White
- Natural Linen (pictured)
- Mid Grey Linen
- Black and White





FLOAT

Float evokes an inherent sense of refinement through its design cues of a bygone era.



SHORT HOVER WALL SCONCE



TALL HOVER WALL SCONCE



AVAILABLE FINISHES

FITTING

Brass (pictured) Mid Bronze Satin Nickel Black Electroplate

SHADE COLOUR

Snow (pictured) Smoke

ARM INLAY

Latte Leather

AVAILABLE FINISHES

FITTING Brass (pictured) Mid Bronze Satin Nickel Black Electroplate SHADE COLOUR Snow (pictured) Drunken Emerald

Smoke Grey Clear ARM INLAY

Latte Leather

GLIDE WALL SCONCE



AVAILABLE FINISHES

FITTING

Brass (pictured) Mid Bronze Satin Nickel Black Electroplate

SHADE COLOUR

Snow (pictured) Drunken Emerald Smoke Grey Clear Please visit articolostudios.com for finish references by collection.

PENDANT



AVAILABLE FINISHES


FITTING

- Brass (pictured)
- Mid Bronze Satin Nickel
- Black Electroplate
- White Powder Coat
- Graphite Powder Coat

SHADE COLOURS

- Snow
- Drunken Emerald Smoke
- Grey
- Clear (pictured)





HATTI

Hatti's lantern form unites tradition from the east with contemporary design from the west.

WALL SCONCE



AVAILABLE FINISHES

FITTING

Brass (pictured) Mid Bronze Satin Nickel Black Electroplate

SHADE COLOURS

Aubergine Clear Storm Tea


White (pictured)

FLEX CORD

Black White (pictured) Natural Linen Mid Grey Linen Black and White

Please visit articolostudios.com for finish references by collection.





ICI

Melted ice-like detailing provides refractions of light creating a watery shadowplay when lit.

WALL SCONCE



AVAILABLE FINISHES

FITTING

Brass Mid Bronze

Satin Nickel Black Electroplate (pictured) White Powder Coat Graphite Powder Coat

FLEX CORD

Black (pictured) White Natural Linen Mid Grey Linen Black and White

SHADE COLOURS

Smoke

Please visit articolostudios.com for finish references by collection.





INDI

Indi pairs historic craftsmanship and traditional handicrafts through the tactility of textured weaving, creating a contemporary modernism.



LARGE WALL SCONCE

LARGE PENDANT





AVAILABLE FINISHES

FITTING

Black Electroplate (pictured) White Powder Coat White Powder Coat with Brass Arm Graphite Powder Coat

SHADE COLOUR

Clear (pictured) Smoke Grey

FLEX CORD

Black (pictured) White Natural Linen Mid Grey Linen Black and White

WEAVE COLOURS Black (pictured)

White Natural Sand Olive Teal Nore: All colours available individually,

or in a 2/3 split combination. See page 92 for reference.

AVAILABLE FINISHES FITTING

Brass Mid Bronze

Satin Nickel Black Electroplate (pictured) White Powder Coat Graphite Powder Coat

SHADE COLOUR

Clear (pictured) Smoke Grey

WEAVE COLOURS

Black (pictured) White Natural Sand Olive Teal *Notc: All colours available individually,*

or in a 2/3 split combination. See page 92 for reference.

AVAILABLE FINISHES

FITTING

Brass Mid Bronze (pictured) Satin Nickel Black Electroplate White Powder Coat Graphite Powder Coat

EXTRA LARGE PENDANT

SHADE COLOUR Clear (pictured)

Smoke Grey

WEAVE COLOURS

Black (pictured) White Natural Sand Olive Teal

Note: All colours available individually, or in a 2/3 split combination. See page 92 for reference.

EXTRA LARGE DOUBLE PENDANT



AVAILABLE FINISHES

FITTING

- Brass
- Mid Bronze (pictured) Satin Nickel Black Electroplate White Powder Coat
- Graphite Powder Coat

SHADE COLOUR

Clear (pictured) Smoke Grey

WEAVE COLOURS

Black (pictured) White Natural Sand Olive Teal

Note: All colours available individually, or in a 2/3 split combination. See page 92 for reference.



EXTRA LARGE TRIPLE PENDANT



AVAILABLE FINISHES

FITTING Brass Mid Bronze Satin Nickel Black Electroplate (pictured) White Powder Coat

Graphite Powder Coat SHADE COLOUR Clear (pictured)

Smoke

Grey

WEAVE COLOURS Black (pictured) White

Natural

Sand

Olive

Teal

Note: All colours available individually, or in a 2/3 split combination. See page 92 for reference.

TABLE LAMP



AVAILABLE FINISHES	WEAVE COLOURS
FITTING	Black (pictured)
Brass Black Ace Powder Coat (pictured) White Powder Coat Graphite Powder Coat SHADE COLOUR Clear (pictured) Smoke	White Natural Sand Olive Teal Note: All colours available individually, or in a 2/3 split combination. See page 92 for reference.
Grey FLEX CORD Black (pictured)	
White Natural Linen	

Mid Grey Linen

Black and White

36/37

FLOOR LAMP



AVAILABLE FINISHES

FITTING

- Brass
- Black Ace Powder Coat (pictured) White Powder Coat Graphite Powder Coat

SHADE COLOUR

Clear (pictured) Smoke Grey

FLEX CORD

- Black (pictured)
- White
- Natural Linen
- Mid Grey Linen Black and White
- black and white

WEAVE COLOURS

- Black (pictured) White Natural Sand Olive Teal
- Note: All colours available individually, or in a 2/3 split combination. See page 92 for reference.





LOOPI

Loopi is a romantic interpretation of linking fingers and the youthful sincerity of a 'pinky promise'.

WALL SCONCE



AVAILABLE FINISHES

FITTING

Brass (pictured) Mid Bronze Satin Nickel Black Electroplate

SHADE COLOURS

Snow (pictured)

Please visit articolostudios.com for finish references by collection.

DOUBLE WALL SCONCE







LUMI

Cocooned in perfect symmetry, Lumi reimagines a traditional coachman's light to reflect a timeless and refined simplicity of form.

EXTRA LARGE PENDANT



AVAILABLE FINISHES


FITTING

- Brass (pictured) Mid Bronze Satin Nickel Black Electroplate
- White Powder Coat

SHADE COLOUR

- Clear White (pictured) Smoke
- Please visit articolostudios.com for finish references by collection.





LUMI COLLECTION

DOUBLE EXTRA LARGE PENDANT



AVAILABLE FINISHES

FITTING

Brass (pictured) Mid Bronze Satin Nickel Black Electroplate White Powder Coat

SHADE COLOUR

Clear White (pictured) Smoke Please visit articolostudios.com for finish references by collection.

TRIPLE EXTRA LARGE PENDANT



AVAILABLE FINISHES

FITTING

Brass (pictured) Mid Bronze Satin Nickel Black Electroplate White Powder Coat

SHADE COLOUR

Clear White (pictured) Smoke



LARGE PENDANT



LARGE WALL SCONCE



AVAILABLE FINISHES

FITTING Brass Mid Bronze Satin Nickel Black Electroplate (pictured) White Powder Coat Graphite Powder Coat

SHADE COLOUR

Clear Smoke Grey (pictured) Drunken Emerald

INTERIOR SHADE COLOUR

Snow Frosted Smoke Smoke Grey (pictured) Frosted Grey Drunken Emerald

AVAILABLE FINISHES FITTING

Black Electroplate (pictured)

White Powder Coat White Powder Coat with Brass Arm

Graphite Powder Coat

SHADE COLOUR Clear Smoke Grey (pictured) Drunken Emerald

INTERIOR SHADE COLOUR

Snow Frosted Smoke Smoke Grey (pictured) Frosted Grey Drunken Emerald FLEX CORD Black (pictured) White Natural Linen Mid Grey Linen

Black and White

AVAILABLE FINISHES

FITTING

TABLE LAMP

Brass Black Ace Powder Coat (pictured) White Powder Coat

Graphite Powder Coat

SHADE COLOUR Clear Smoke (pictured) Grey Drunken Emerald

INTERIOR SHADE COLOUR

Snow Frosted Smoke Smoke (pictured) Grey Frosted Grey Drunken Emerald

FLEX CORD

Black (pictured) White Natural Linen Mid Grey Linen Black and White



FLOOR LAMP



AVAILABLE FINISHES

FITTING

Brass Black Ace Powder Coat (pictured) White Powder Coat Graphite Powder Coat

SHADE COLOUR

Clear Smoke (pictured) Grey Drunken Emerald

INTERIOR SHADE COLOUR


Snow Smoke Frost Smoke (pictured) Grey Grey Frost

Drunken Emerald

FLEX CORD

Black (pictured) White Natural Linen Mid Grey Linen Black and White





ΜΟΝΙ

Moni is defined by its fluid form created using a handcrafted artisanal technique refined over generations.



WALL SCONCE



AVAILABLE FINISHES

FITTING

Black Electroplate White Powder Coat White Powder Coat with Brass Arm (pictured) Graphite Powder Coat

SHADE COLOUR

Clear & White

FLEX CORD

Black White (pictured) Natural Linen Mid Grey Linen Black and White

PENDANT (AVAILABLE IN LARGE AND EXTRA LARGE)



AVAILABLE FINISHES

FITTING

Brass (pictured) Mid Bronze Satin Nickel Black Electroplate White Powder Coat Graphite Powder Coat

SHADE COLOUR Clear & White

DOUBLE EXTRA LARGE PENDANT



AVAILABLE FINISHES

FITTING

Brass (pictured) Mid Bronze Satin Nickel Black Electroplate White Powder Coat Graphite Powder Coat

SHADE COLOUR Clear & White

48/49

Please visit articolostudios.com for finish references by collection.

TRIPLE EXTRA LARGE PENDANT



AVAILABLE FINISHES

FITTING

- Brass (pictured)
- Mid Bronze
- Satin Nickel
- Black Electroplate
- White Powder Coat Graphite Powder Coat

SHADE COLOUR

Clear & White





MONI COLLECTION



AVAILABLE FINISHES

FITTING

Brass (pictured) Black Electroplate White Powder Coat Graphite Powder Coat

SHADE COLOUR

Clear & White

FLEX CORD

Black

White Natural Linen (pictured) Mid Grey Linen Black and White

FLOOR LAMP



AVAILABLE FINISHES

FITTING

Brass (pictured) Black Electroplate White Powder Coat Graphite Powder Coat

SHADE COLOUR

Clear & White

FLEX CORD

Black

- White
- Natural Linen (pictured) Mid Grey Linen
- Black and White





оссні

Occhi offers a bold contrast and nuanced light refraction from the gently tumbled face of its circular form.

OCCHI WALL SCONCE



AVAILABLE FINISHES

FITTING


Brass Mid Bronze (pictured) Satin Nickel Anodised Black

SHADE COLOUR

Satin Frost

Please visit articolostudios.com for finish references by collection.

OCCHI MAXI WALL SCONCE







OVOLO

Ovolo is a sculptural form that typifies the artistry of Articolo's design philosophy. The striking organic glass form, mouth-blown in Murano, Italy is coupled with a handcrafted bespoke lock and key detail.

WALL SCONCE



AVAILABLE FINISHES

FITTING

Brass (pictured) Mid Bronze Satin Nickel Black Electroplate

SHADE COLOUR

White (pictured) Black

Please visit articolostudios.com for finish references by collection.

PENDANT







SCANDAL

Scandal casts a slim and finely considered silhouette. Notable for its barrel-like cuff and inlay, Scandal's elongated proportions are the unification of luxurious crafts.



SHORT WALL SCONCE



AVAILABLE FINISHES

FITTING


Brass (pictured) Mid Bronze Satin Nickel Black Electroplate

SHADE COLOUR Snow

Clear Fluted (pictured)

INLAY

Brass Mesh (pictured) Silver Mesh Rose Gold Mesh Latte Leather TALL WALL SCONCE



AVAILABLE FINISHES

FITTING Brass (pictured) Mid Bronze Satin Nickel

Black Electroplate
SHADE COLOUR
Snow

Clear Fluted (pictured)

Brass Mesh (pictured) Silver Mesh Rose Gold Mesh Latte Leather

INLAY

STAGGERED WALL SCONCE



AVAILABLE FINISHES

FITTING

Brass (pictured) Mid Bronze Satin Nickel Black Electroplate

SHADE COLOUR

Snow (pictured) Clear Fluted

INLAY

Brass Mesh (pictured) Silver Mesh Rose Gold Mesh Latte Leather Please visit articolostudios.com for finish references by collection.

STAGGERED PENDANT



AVAILABLE FINISHES

FITTING

Brass (pictured) Mid Bronze Satin Nickel Black Electroplate

SHADE COLOUR

Snow (pictured) Clear Fluted

INLAY

- Brass Mesh
- Silver Mesh
- Rose Gold Mesh
- Latte Leather (pictured)



SHORT PENDANT



AVAILABLE FINISHES

FITTING

Brass (pictured)	
Mid Bronze	
Satin Nickel	
Black Electroplate	

SHADE COLOUR

Snow (pictured) Clear Fluted

INLAY

Brass Mesh (pictured) Silver Mesh Rose Gold Mesh Latte Leather LONG PENDANT



AVAILABLE FINISHES

FITTING

Brass (pictured) Mid Bronze Satin Nickel Black Electroplate

SHADE COLOUR

Snow (pictured) Clear Fluted

INLAY

Brass Mesh (pictured) Silver Mesh Rose Gold Mesh Latte Leather



EXTRA LONG PENDANT



AVAILABLE FINISHES

FITTING

Brass (pictured)	
Mid Bronze	
Satin Nickel	
Black Electroplate	

SHADE COLOUR

Snow (pictured) Clear Fluted

INLAY

Brass Mesh (pictured) Silver Mesh Rose Gold Mesh Latte Leather

TABLE LAMP



AVAILABLE FINISHES

FITTING

Brass (pictured) Mid Bronze Satin Nickel Black Electroplate

SHADE COLOUR

Snow Clear Fluted (pictured)

INLAY

Brass Mesh (pictured) Silver Mesh Rose Gold Mesh Latte Leather

Black (pictured) White Natural Linen Light Grey Linen Black and White

FLEX CORD

62/63

Please visit articolostudios.com for finish references by collection.





SCANDI

Scandi evokes a Nordic sensibility through a quiet, refined simplicity.

WALL SCONCE ON FLAT PICTURED LEFT

WALL SCONCE ON ROUND



AVAILABLE FINISHES

FITTING

Brass Mid Bronze (pictured) Satin Nickel Black Electroplate White Powder Coat Graphite Powder Coat

SHADE COLOUR


Smoke

Please visit articolostudios.com for finish references by collection.

WALL SCONCE ON KICK







SLAB

Slab reflects sculptural art forms of wall and ceiling jewellery, with its jewel tone colours elegantly suspended in a solid glass sculptural form.

WALL SCONCE



AVAILABLE FINISHES FITTING

Brass (pictured left) Mid Bronze (pictured right) Satin Nickel Black Electroplate

SHADE COLOUR


Fizi Grey (pictured right) Tea (pictured left) Drunken Emerald Ocean

Please visit articolostudios.com for finish references by collection.

PENDANT







SLIM

Slim reinterprets a mid-century modernism in its architectural form and refined simplicity.



WALL SCONCE



SIDE x SIDE WALL SCONCE



AVAILABLE FINISHES

FITTING

Brass (pictured) Mid Bronze Satin Nickel Black Electroplate

SHADE COLOUR

Snow (pictured) Grey Clear


AVAILABLE FINISHES

FITTING Brass (pictured) Mid Bronze Satin Nickel

SHADE COLOUR Snow (pictured) Grey Clear

Black Electroplate

END TO END WALL SCONCE



AVAILABLE FINISHES

FITTING

Brass (pictured)
Mid Bronze
Satin Nickel
Black Electroplate

SHADE COLOUR

Snow (pictured) Grey Clear

70/71

Please visit articolostudios.com for finish references by collection.

PENDANT



AVAILABLE FINISHES


FITTING

Brass (pictured) Mid Bronze Satin Nickel Black Electroplate

SHADE COLOUR

Snow (pictured) Grey Clear





SPOTI

Spoti casts dramatic shadow play patterning when lit, drawing from the artisanal craft of Italian master glass blowers' Millefiori technique, poetically known as 'Thousand Flowers'.

WALL SCONCE ON ROUND



AVAILABLE FINISHES

FITTING

Brass (pictured right) Mid Bronze Satin Nickel Black Electroplate (pictured left) White Powder Coat Graphite Powder Coat

SHADE COLOUR


White (pictured right) Black (pictured left)

Please visit articolostudios.com for finish references by collection.

WALL SCONCE ON KICK







TRILOGY

Trilogy manifests contemporary sophistication of yesteryear, drawing from art deco imaginings with staggered rods, jewel-like cuff detailing and mouth-blown orbs.



HORIZONTAL WALL SCONCE



AVAILABLE FINISHES

FITTING

Brass (pictured) Mid Bronze Satin Nickel Black Electroplate

SHADE COLOUR

Fizi Snow (pictured) Tea Frosted Tea Sea Blue Frosted Sea Blue Sea Green Frosted Sea Green Drunken Emerald Spoti Black Spoti White Scandi Smoke

FITTING OPTIONS

- 9 ball 12 ball (pictured)

- 6 ball

WALL SCONCE



AVAILABLE FINISHES

FITTING

Brass (pictured)
Mid Bronze
Satin Nickel
Black Electroplate

SHADE COLOUR

Fizi (pictured) Snow Tea Frosted Tea Drunken Emerald Spoti Black Spoti White Scandi Smoke

Please visit articolostudios.com for finish references by collection.

PENDANT



AVAILABLE FINISHES

FITTING

Brass (pictured) Mid Bronze Satin Nickel Black Electroplate

- SHADE COLOUR
- Fizi (pictured)
- Snow
- Tea
- Frosted Tea Drunken Emerald
- Spoti Black
- Spoti White
- Scandi Smoke



HORIZONTAL PENDANT



AVAILABLE FINISHES

FITTING

Brass (pictured)
Mid Bronze
Satin Nickel
Black Electroplate

SHADE COLOUR

Fizi Snow (pictured) Tea Frosted Tea Drunken Emerald Spoti Black Spoti White Scandi Smoke STARBURST PENDANT



AVAILABLE FINISHES

FITTING

Brass (pictured) Mid Bronze Satin Nickel Black Electroplate

SHADE COLOUR

Snow (pictured) Tea Frosted Tea Drunken Emerald Spoti Black Spoti White Scandi Smoke





TUBI

Tubi has a captivating sense of contemporary nostalgia reflective of the most impactful global design movements from mid-century onwards, with an alluring profile and gilded materiality.



PENDANT



AVAILABLE FINISHES

FITTING

Brass (pictured)
Mid Bronze
Satin Nickel
Black Electroplate

SHADE COLOUR

Snow (pictured) Clear Grey Smoke WALL SCONCE



AVAILABLE FINISHES

FITTING

Brass Mid Bronze (pictured) Satin Nickel Black Electroplate

SHADE COLOUR

Snow (pictured left) Clear (pictured right) Grey Smoke Please visit articolostudios.com for finish references by collection.





tudio Goss. Timothy Kaye Photograp




OUTDOOR COLLECTION

Articolo Outdoor collections capture the design intention of our established body work through simplicity of form, materiality and an enduring aesthetic appeal, while being re-engineered to withstand outdoor environments.

The inherently sculptural forms and defining hallmarks of Articolo transcend seamlessly from indoor to outdoor spaces, creating atmospheric enhancement within organic and built exteriors, with subtlety, scale and sublime artisanal craftsmanship.





BALL

The enduring design of Ball manifests through the simplicity of its hand-blown glass orbs.



AVAILABLE FINISHES FITTING

Anodised Black

SHADE COLOURS

Snow

Please visit articolostudios.com for finish references by collection.





ECLIPSE

Referencing a design language of earlier decades, Eclipse resonates with timeless contemporary clarity.

SHORT WALL SCONCE



AVAILABLE FINISHES

FITTING

Anodised Black

SHADE COLOURS


Grey Smoke (pictured left) Drunken Emerald 2/3 White and Clear 2/3 Grey Frost 2/3 Smoke Frost (pictured right)

Please visit articolostudios.com for finish references by collection.

TALL WALL SCONCE







FLOAT

Float evokes an inherent sense of refinement through its design cues of a bygone era.

SHORT HOVER WALL SCONCE



AVAILABLE FINISHES

FITTING

Anodised Black

SHADE COLOUR

Snow (pictured) Drunken Emerald Smoke Grey Clear

LENS


Flat Globe

Please visit articolostudios.com for finish references by collection.

TALL HOVER WALL SCONCE







LUMI

Cocooned in perfect symmetry, Lumi reimagines a traditional coachman's light to reflect a timeless and refined simplicity of form.

LUMI WALL SCONCE



AVAILABLE FINISHES
FITTING
Anodised Black
SHADE COLOUR
Clear
Smoke (pictured)
Grey
Drunken Emerald
INTERIOR SHADE COLOUR
INTERIOR SINDE COLOOR
White
White
White Smoke (pictured)
White Smoke (pictured) Frosted Smoke Grey Frosted Grey
White Smoke (pictured) Frosted Smoke Grey
White Smoke (pictured) Frosted Smoke Grey Frosted Grey

LUMI EXTRA LARGE WALL SCONCE



AVAILABLE FINISHES

FITTING


Anodised Black

SHADE COLOUR

Smoke (pictured) Clear Grey







MONI

Moni is defined by its fluid form created using a handcrafted artisanal technique refined over generations.

MONI WALL SCONCE



AVAILABLE FINISHES	
FITTING	
Anodised Black	
SHADE COLOUR	
Clear & White	

Please visit articolostudios.com for finish references by collection.

MONI EXTRA LARGE WALL SCONCE



AVAILABLE FINISHES FITTING

Anodised Black

SHADE COLOUR

Clear & White





оссні

Occhi offers a bold contrast and nuanced light refraction from the gently tumbled face of its circular form.

OCCHI WALL SCONCE




AVAILABLE FINISHES FITTING Anodised Black

SHADE COLOUR


Frost

Please visit articolostudios.com for finish references by collection.

OCCHI MAXI WALL SCONCE







SLIM

Slim reinterprets mid-century modernism in its architectural form and refined simplicity.


WALL SCONCE



AVAILABLE FINISHES
FITTING
Anodised Black
SHADE COLOUR
Snow
Grey
Clear
Black Porcelain
Grey Porcelain (pictured)
Natural Porcelain

Please visit articolostudios.com for finish references by collection.

XL WALL SCONCE




AVAILABLE FINISHES

FITTING

Anodised Black

SHADE COLOUR Snow (pictured) Clear





LIGHTING FINISHES

We collaborate with a close network of craftsmen and women whose skill and talent we deeply respect. Our love for the artisanal nature of materiality in its different forms from the nuances of mouth-blown glass to solid metals, ceramics, stone and leather, is reflected in the human element of generational artisans whose value cannot be replicated though mass production.

Together we uphold ideas, exploration, creativity and curiosity as a collective, with a unified vision that ensures each finished piece is testament to the many minds and hands that have interpreted Nicci's unique design language.




STONE DETAIL



DETAIL

EATHER









SPECIFICATIONS

Specification sheets are available for download on our website. Please locate the product you are interested in and simply download directly from the product page. CAD files are also available by request.

Care and warranty information is also available online.

ARTICOLOLIGHTING.COM





ARTICOLOSTUDIOS.COM



MELBOURNE *By Appointment*

18 Willis Street Richmond, VIC 3121 +61 (3) 8595 8011 NEW YORK By Appointment

1123 Broadway, Suite 201 New York, NY 10010 +1 (646) 971 0065

SALES@ARTICOLOSTUDIOS.COM