

ABOUT ARTICOLO

Articolo is a design studio that reveres the ephemeral nature of light through a commitment to artisanal craft and quality workmanship. With showrooms in Melbourne Australia and New York City, the studio reflects founder and creative director Nicci Kavals' passion for the textural spirit of light; producing works that are internationally regarded for a contemporary, yet enduring aesthetic and the luxurious pairing of materials.





NICCI KAVALS

An influential design force for more than 25 years, Nicci Kavals is a designer driven by intuition, with a process that embodies an innate sense of unrestrained freedom.

Inspired by her singular vision to explore the ephemeral nature of light, every Articolo collection reflects Nicci's fascination with cultivating light, believing in its beauty and the role it plays in shaping mood and moment.


Nicci's vision is ever evolving, working alongside a global network of makers to craft pieces with true artisanal materiality and a distinctive design language.







Kane Architecture. Timothy Kaye Photography




INDOOR COLLECTION

Articolo Indoor collections honour simplicity of form and materiality, creating an enduring, timeless aesthetic. Imbuing each design with soulful poeticism, we elevate lighting with a design philosophy characterised by subtlety, proportion and a luxurious pairing of materials.

When lit, Articolo's sophisticated forms cast orchestral movement in an unparalleled play of light, harmonising with the surrounding interior while embodying both a sculptural and functional purpose.





DOMI

Domi exemplifies grace through its contemporary elongated bell form and weightless suspension.

WALL SCONCE



AVAILABLE FINISHES

FITTING

Brass Mid Bronze (pictured) Satin Nickel

Black Electroplate
White Powder Coat
Graphite Powder Coat

SHADE COLOUR

Clear (pictured)

Grey Snow Smoke

Drunken Emerald



DUO

Duo reflects the essence of duality in a contemporary spherical fusion of transparent clear and earthy muted hues.

WALL SCONCE ON KICK



AVAILABLE FINISHES

FITTING

Brass Mid Bronze(pictured) Satin Nickel Black Electroplate White Powder Coat

Graphite Powder Coat

SHADE COLOURS

Grey and Clear (pictured) Smoke and Clear





Referencing a design language of earlier decades, Eclipse resonates with timeless contemporary clarity.





WALL SCONCE TALL



AVAILABLE FINISHES

FITTING

Anodised Black (pictured)

 * Custom finishes available on request:

Anodised Light Grey

Dark Grey Gun Metal

Light Brass

Dark Brass

SHADE COLOURS

2/3 Frosted Grey (pictured) 2/3 Frosted Smoke

2/3 White and Clear

AVAILABLE FINISHES

FITTING

Anodised Black (pictured)

*Custom finishes available on request:

Anodised Light Grey

Dark Grey Gun Metal

Light Brass Dark Brass

SHADE COLOURS

Grey Smoke

Drunken Emerald

2/3 Frosted Grey (pictured) 2/3 Frosted Smoke

2/3 White and Clear





FINI

Fini's tumbled surface provides a nuanced light refraction which appears animated in its luminescence.

AVAILABLE FINISHES

FITTING

Brass

Mid Bronze (pictured)
Satin Nickel
Black Electroplate


SHADE COLOURS

Clear

WALL SCONCE







FIZI Fizi's mesmerizing explosion of bubbles are suspended in champagne-like effervescence.



Please visit articolostudios.com for finish references by collection.

WALL SCONCE ON ROUND



WALL SCONCE ON FLAT



AVAILABLE FINISHES
FITTING
Brass (pictured)
Mid Bronze
Satin Nickel
Black Electroplate

White Powder Coat

Graphite Powder Coat

AVAILABLE FINISHES FITTING Brass (pictured) Mid Bronze Satin Nickel Black Electroplate White Powder Coat

Graphite Powder Coat

WALL SCONCE ON KICK



AVAILABLE FINISHES
FITTING
Brass (pictured)
Mid Bronze
Satin Nickel
Black Electroplate
White Powder Coat
Graphite Powder Coat

STILTS WALL SCONCE



AVAILABLE FINISHES
FITTING
Brass (pictured)
Mid Bronze
Satin Nickel

Satin Nickel Black Electroplate

ARM INLAY
Latte Leather
Nacy Leather
Black Leather



Please visit articolostudios.com for finish references by collection.

DOUBLE BALL WALL SCONCE WITH KICK



TRIPLE BALL WALL SCONCE WITH KICK



AVAILABLE FINISHES

Brass
Mid Bronze (pictured)
Satin Nickel
Black Electroplate
White Powder Coat
Graphite Powder Coat

AVAILABLE FINISHES

Brass Mid Bronze (pictured) Satin Nickel Black Electroplate White Powder Coat Graphite Powder Coat

PENDANT SINGLE BALL



PENDANT TRIPLE BALL



AVAILABLE FINISHES

FITTING

Brass (pictured) Mid Bronze Satin Nickel Black Electroplate White Powder Coat Graphite Powder Coat

AVAILABLE FINISHES

FITTING

Brass (pictured) Mid Bronze Satin Nickel Black Electroplate White Powder Coat Graphite Powder Coat



FIZI COLLECTION Please visit articolostudios.com for finish references by collection.

FIZI SLAB WALL SCONCE



FIZI SLAB PENDANT



AVAILABLE FINISHES

FITTING

Brass (pictured) Mid Bronze Satin Nickel

Black Electroplate

Note: Slab available in additional shade colours. See Slab collection on page 68/69.

AVAILABLE FINISHES

FITTING

Brass (pictured) Mid Bronze

Satin Nickel Black Electroplate

Note: Slab available in additional shade colours. See Slab collection on page 68/69.

TABLE LAMP SHORT




TABLE LAMP TALL



AVAILABLE FINISHES

FITTING

Brass Mid Bronze (pictured) Satin Nickel

STONE FINISH

Marble

Travertine (pictured)

FLEX CORD

Black

White

Natural Linen (pictured) Mid Grey Linen Black and White

AVAILABLE FINISHES

FITTING

Brass Mid Bronze (pictured) Satin Nickel

STONE FINISH

Marble

Travertine (pictured)

FLEX CORD

Black White

Natural Linen (pictured) Mid Grey Linen

Black and White





FLOAT
Float evokes an inherent sense of refinement through its design cues of a bygone era.



Please visit articolostudios.com for finish references by collection.

SHORT HOVER WALL SCONCE



TALL HOVER WALL SCONCE



AVAILABLE FINISHES

FITTING

Brass (pictured) Mid Bronze Satin Nickel

Black Electroplate

SHADE COLOUR

Snow (pictured) Smoke

ARM INLAY
Latte Leather

AVAILABLE FINISHES

FITTING

Brass (pictured) Mid Bronze Satin Nickel Black Electroplate

SHADE COLOUR

Snow (pictured) Smoke Grey Clear

ARM INLAY

Latte Leather

GLIDE WALL SCONCE



PENDANT



AVAILABLE FINISHES

FITTING

Brass (pictured) Mid Bronze Satin Nickel Black Electroplate

SHADE COLOUR

Snow (pictured) Smoke Grey Clear

AVAILABLE FINISHES


FITTING

Brass (pictured)
Mid Bronze
Satin Nickel
Black Electroplate
White Powder Coat
Graphite Powder Coat

SHADE COLOURS

Snow Smoke Grey Clear (pictured)





HATTI

Hatti's lantern form unites tradition from the east with contemporary design from the west.

WALL SCONCE



AVAILABLE FINISHES

FITTING

Brass (pictured) Mid Bronze

Satin Nickel Black Electroplate

SHADE COLOURS

Aubergine Clear

Storm Tea

White (pictured)

FLEX CORD

Black White (pictured) Natural Linen

Mid Grey Linen Black and White





INDI

Indi pairs historic craftsmanship and traditional handicrafts through the tactility of textured weaving, creating a contemporary modernism.



Please visit articolostudios.com for finish references by collection.

LARGE WALL SCONCE



LARGE PENDANT



AVAILABLE FINISHES

FITTING

Black Electroplate (pictured)
White Powder Coat
White Powder Coat with Brass Arm
Graphite Powder Coat

SHADE COLOUR

Clear (pictured) Smoke Grey

FLEX CORD

Black (pictured) White Natural Linen Mid Grey Linen Black and White

WEAVE COLOURS

Black (pictured) White Natural Sand Olive Teal

Note: All colours available individually, or in a 2/3 split combination. See page 92 for reference.

. See page 92

AVAILABLE FINISHES

FITTING Brass Mid Bronze

Satin Nickel
Black Electroplate (pictured)
White Powder Coat
Graphite Powder Coat

SHADE COLOUR

Clear (pictured)
Smoke
Grey

WEAVE COLOURS

Black (pictured) White Natural Sand Olive Teal

Note: All colours available individually, or in a 2/3 split combination. See page 92 for reference.

EXTRA LARGE PENDANT



AVAILABLE FINISHES

FITTING

Brass Mid Bronze (pictured) Satin Nickel Black Electroplate White Powder Coat Graphite Powder Coat

SHADE COLOUR Clear (pictured)

Smoke Grey

WEAVE COLOURS

Black (pictured) White Natural Sand Olive Teal

Note: All colours available individually, or in a 2/3 split combination. See page 92 for reference.

EXTRA LARGE DOUBLE PENDANT



AVAILABLE FINISHES

FITTING

Brass Mid Bronze (pictured) Satin Nickel Black Electroplate White Powder Coat Graphite Powder Coat

SHADE COLOUR

Clear (pictured) Smoke Grey

WEAVE COLOURS

Black (pictured) White Natural Sand Olive Teal

Note: All colours available individually, or in a 2/3 split combination. See page 92 for reference.



Please visit articolostudios.com for finish references by collection.

EXTRA LARGE TRIPLE PENDANT



AVAILABLE FINISHES

FITTING

Brass Mid Bronze Satin Nickel

Black Electroplate (pictured) White Powder Coat Graphite Powder Coat

SHADE COLOUR
Clear (pictured)

Smoke Grey

WEAVE COLOURS

Black (pictured) White

White Natural Sand Olive Teal

Note: All colours available individually, or in a 2/3 split combination. See page 92 for reference.

TABLE LAMP



FLOOR LAMP



AVAILABLE FINISHES

FITTING

Brass Black Ace Powder Coat (pictured) White Powder Coat Graphite Powder Coat

SHADE COLOUR

Clear (pictured) Smoke Grey

FLEX CORD

Black (pictured) White Natural Linen

Mid Grey Linen Black and White

WEAVE COLOURS

Black (pictured) White Natural Sand Olive

Teal

Note: All colours available individually, or in a 2/3 split combination. See page 92 for reference.

AVAILABLE FINISHES

Brass

Black Ace Powder Coat (pictured)
White Powder Coat
Graphite Powder Coat

SHADE COLOUR

Clear (pictured) Smoke Grey

FLEX CORD

Black (pictured) White Natural Linen Mid Grey Linen Black and White


WEAVE COLOURS

Black (pictured) White Natural Sand

Sand Olive Teal

Note: All colours available individually, or in a 2/3 split combination. See page 92 for reference.





LOOPI

Loopi is a romantic interpretation of linking fingers and the youthful sincerity of a 'pinky promise'.

AVAILABLE FINISHES

FITTING

Brass (pictured) Mid Bronze Satin Nickel

Black Electroplate SHADE COLOURS

Snow (pictured)

Please visit articolostudios.com for finish references by collection.

WALL SCONCE



DOUBLE WALL SCONCE





LUMI

Cocooned in perfect symmetry, Lumi reimagines a traditional coachman's light to reflect a timeless and refined simplicity of form.

EXTRA LARGE PENDANT



AVAILABLE FINISHES

FITTING

Brass (pictured) Mid Bronze

Satin Nickel

Black Electroplate White Powder Coat

SHADE COLOUR

Clear

Snow (pictured) Smoke



DOUBLE EXTRA LARGE PENDANT



TRIPLE EXTRA LARGE PENDANT



AVAILABLE FINISHES

FITTING

Mid Bronze Satin Nickel

White Powder Coat

SHADE COLOUR

Brass (pictured)

Black Electroplate

Clear Snow (pictured) Smoke


AVAILABLE FINISHES

FITTING

Brass (pictured) Mid Bronze Satin Nickel Black Electroplate White Powder Coat

SHADE COLOUR

Clear Snow (pictured) Smoke





LUMI COLLECTION Please visit articolostudios.com for finish references by collection.

LARGE PENDANT



INTERIOR SHADE COLOUR

FITTING Brass Mid Bronze Satin Nickel Black Electroplate (pictured) White Powder Coat

Graphite Powder Coat SHADE COLOUR

AVAILABLE FINISHES

Clear Smoke Grey (pictured) Drunken Emerald Snow Frosted Smoke Smoke Grey (pictured)

Frosted Grey Drunken Emerald

AVAILABLE FINISHES FITTING

Black Electroplate (pictured) White Powder Coat White Powder Coat with Brass Arm Graphite Powder Coat

SHADE COLOUR

Clear Smoke Grey (pictured) Drunken Emerald

INTERIOR SHADE COLOUR

Snow Frosted Smoke Smoke Grey (pictured) Frosted Grey Drunken Emerald

LARGE WALL SCONCE



FLEX CORD

Natural Linen

Mid Grey Linen

Black and White

White

Black (pictured)





AVAILABLE FINISHES

FITTING

TABLE LAMP

Brass Black Ace Powder Coat (pictured) White Powder Coat Graphite Powder Coat

SHADE COLOUR

Clear Smoke (pictured) Grey

Drunken Emerald

INTERIOR SHADE COLOUR

Snow Frosted Smoke Smoke (pictured) Grey Frosted Grey Drunken Emerald

FLEX CORD

Black (pictured) White Natural Linen Mid Grey Linen Black and White

AVAILABLE FINISHES

FLOOR LAMP

FITTING Brass

Black Ace Powder Coat (pictured) White Powder Coat Graphite Powder Coat

SHADE COLOUR

Clear Smoke (pictured) Grey

Drunken Emerald

INTERIOR SHADE COLOUR

Snow Smoke Frost Smoke (pictured) Grey Grey Frost Drunken Emerald

FLEX CORD

Black (pictured) White Natural Linen Mid Grey Linen Black and White





 MONI

Moni is defined by its fluid form created using a handcrafted artisanal technique refined over generations.



MONI COLLECTION Please visit articolostudios.com for finish references by collection.

WALL SCONCE



PENDANT (AVAILABLE IN LARGE AND EXTRA LARGE)



AVAILABLE FINISHES

FITTING

Black Electroplate White Powder Coat White Powder Coat with Brass Arm (pictured) Graphite Powder Coat

SHADE COLOUR

Clear & White

FLEX CORD

Black

White (pictured) Natural Linen

Mid Grey Linen

Black and White

AVAILABLE FINISHES FITTING

Brass (pictured) Mid Bronze Satin Nickel Black Electroplate White Powder Coat

Graphite Powder Coat

SHADE COLOUR

Clear & White

DOUBLE EXTRA LARGE PENDANT



TRIPLE EXTRA LARGE PENDANT



AVAILABLE FINISHES

FITTING

Brass (pictured) Mid Bronze Satin Nickel Black Electroplate White Powder Coat Graphite Powder Coat

SHADE COLOUR

Clear & White

AVAILABLE FINISHES

FITTING

Brass (pictured) Mid Bronze Satin Nickel Black Electroplate White Powder Coat Graphite Powder Coat

SHADE COLOUR

Clear & White





TABLE LAMP



FLOOR LAMP



AVAILABLE FINISHES

FITTING

Brass (pictured)
Black Electroplate
White Powder Coat
Graphite Powder Coat

SHADE COLOUR

Clear & White

FLEX CORD

Black White

Natural Linen (pictured) Mid Grey Linen Black and White

AVAILABLE FINISHES

FITTING

Brass (pictured)
Black Electroplate
White Powder Coat
Graphite Powder Coat

SHADE COLOUR

Clear & White

Black

White

Natural Linen (pictured) Mid Grey Linen Black and White





оссні

Occhi offers a bold contrast and nuanced light refraction from the gently tumbled face of its circular form.

AVAILABLE FINISHES

FITTING Brass

Mid Bronze (pictured)
Satin Nickel
Anodised Black

SHADE COLOUR


Satin Frost

OCCHI WALL SCONCE



OCCHI MAXI WALL SCONCE





ORO

Occhi offers a bold contrast and nuanced light refraction from the gently tumbled face of its circular form.

AVAILABLE FINISHES

Brass

SINGLE BALL WALL SCONCE




DOUBLE BALL WALL SCONCE



ORO COLLECTION

LINK WALL SCONCE



AVAILABLE FINISHES
FITTING
Brass

STACKED WALL SCONCE



AVAILABLE FINISHES
FITTING
Brass

SINGLE BALL PENDANT



AVAILABLE FINISHES
FITTING
Brass

STACKED PENDANT



AVAILABLE FINISHES
FITTING
Brass



OVOLO

Ovolo is a sculptural form that typifies the artistry of Articolo's design philosophy. The striking organic glass form, mouth-blown in Murano, Italy is coupled with a handcrafted bespoke lock and key detail.

AVAILABLE FINISHES

FITTING Brass (pictured) Mid Bronze Satin Nickel

Black Electroplate

SHADE COLOUR White (pictured)

Black












SCANDAL

Scandal casts a slim and finely considered silhouette. Notable for its barrel-like cuff and inlay, Scandal's elongated proportions are the unification of luxurious crafts.




SCANDAL COLLECTION Please visit articolostudios.com for finish references by collection.

MINI SHORT WALL SCONCE



MINI TALL WALL SCONCE



AVAILABLE FINISHES

FITTING

Brass (pictured) Mid Bronze Satin Nickel

Black Electroplate

SHADE COLOUR Snow (pictured)

Clear Fluted

INLAY

Brass Mesh (pictured) Silver Mesh Rose Gold Mesh Latte Leather Navy Leather

Black Leather

AVAILABLE FINISHES

FITTING

Brass (pictured) Mid Bronze Satin Nickel Black Electroplate

SHADE COLOUR

Snow (pictured) Clear Fluted


INLAY

Brass Mesh (pictured) Silver Mesh Rose Gold Mesh Latte Leather Navy Leather Black Leather

SHORT WALL SCONCE



TALL WALL SCONCE



AVAILABLE FINISHES

FITTING

Brass (pictured) Mid Bronze Satin Nickel Black Electroplate

SHADE COLOUR

Snow Clear Fluted (pictured)

INLAY

Brass Mesh (pictured) Silver Mesh Rose Gold Mesh Latte Leather Navy Leather Black Leather

AVAILABLE FINISHES

FITTING

Brass (pictured) Mid Bronze Satin Nickel Black Electroplate

SHADE COLOUR

Snow

Clear Fluted (pictured)

INLAY

Brass Mesh (pictured) Silver Mesh Rose Gold Mesh Latte Leather Navy Leather Black Leather



STAGGERED WALL SCONCE



STAGGERED PENDANT



AVAILABLE FINISHES

FITTING

Brass (pictured) Mid Bronze Satin Nickel

Black Electroplate

SHADE COLOUR
Snow (pictured)

Clear Fluted

INLAY

Brass Mesh (pictured)

Silver Mesh Rose Gold Mesh

Latte Leather

Navy Leather Black Leather

AVAILABLE FINISHES

FITTING

Brass (pictured) Mid Bronze

Satin Nickel

Black Electroplate

SHADE COLOUR

Snow (pictured) Clear Fluted

INLAY

Brass Mesh

Silver Mesh

Rose Gold Mesh Latte Leather (pictured)

Navy Leather

Black Leather





Please visit articolostudios.com for finish references by collection.

SHORT PENDANT



AVAILABLE FINISHES

FITTING

Brass (pictured) Mid Bronze

Satin Nickel

Black Electroplate

SHADE COLOUR

Snow (pictured) Clear Fluted

INLAY

Brass Mesh (pictured)

Silver Mesh

Rose Gold Mesh Latte Leather

Navy Leather

Black Leather

LONG PENDANT



AVAILABLE FINISHES

FITTING

Brass (pictured) Mid Bronze

Satin Nickel

Black Electroplate

SHADE COLOUR

Snow (pictured)

Clear Fluted

INLAY

Brass Mesh (pictured)

Silver Mesh

Rose Gold Mesh


Latte Leather

Navy Leather Black Leather

z⁄o

SCANDAL COLLECTION ${\it Please \ visit \ articolostudios.com \ for \ finish \ references \ by \ collection.}$

EXTRA LONG PENDANT



AVAILABLE FINISHES

FITTING

Brass (pictured) Mid Bronze

Satin Nickel

Black Electroplate

SHADE COLOUR Snow (pictured)

Clear Fluted

INLAY

Brass Mesh (pictured)

Silver Mesh

Rose Gold Mesh Latte Leather

Navy Leather

Black Leather

TABLE LAMP



AVAILABLE FINISHES

FITTING

Brass (pictured) Mid Bronze

Satin Nickel Black Electroplate

SHADE COLOUR

Snow

Clear Fluted (pictured)

INLAY

Brass Mesh (pictured) Silver Mesh Rose Gold Mesh

Latte Leather

Navy Leather Black Leather

FLEX CORD

Black (pictured) White

Natural Linen Light Grey Linen Black and White





S C A N D I
Scandi evokes a Nordic sensibility through a quiet, refined simplicity.

WALL SCONCE ON FLAT PICTURED LEFT

AVAILABLE FINISHES
FITTING
Brass
Mid Bronze (pictured)
Satin Nickel
Black Electroplate
White Powder Coat
Graphite Powder Coat
SHADE COLOUR
Smoke
Please visit articolostudios.com
for finish references by collection.

WALL SCONCE ON ROUND



WALL SCONCE ON KICK





SLAB

Slab reflects sculptural art forms of wall and ceiling jewellery, with its jewel tone colours elegantly suspended in a solid glass sculptural form.

AVAILABLE FINISHES

FITTING

Brass (pictured left) Mid Bronze (pictured right) Satin Nickel Black Electroplate

SHADE COLOUR

Fizi

Grey (pictured right)
Tea (pictured left)
Drunken Emerald Ocean





PENDANT





SLIM
Slim reinterprets a mid-century modernism in its architectural form and refined simplicity.



SLIM COLLECTION ${\it Please \ visit \ articolostudios.com \ for \ finish \ references \ by \ collection.}$

WALL SCONCE



SIDE x SIDE WALL SCONCE



AVAILABLE FINISHES

FITTING

Brass (pictured) Mid Bronze Satin Nickel

Black Electroplate SHADE COLOUR

Snow (pictured)

Grey Clear

AVAILABLE FINISHES

FITTING

Brass (pictured) Mid Bronze Satin Nickel

Black Electroplate

SHADE COLOUR

Snow (pictured) Grey Clear

END TO END WALL SCONCE



PENDANT



AVAILABLE FINISHES

FITTING

Brass (pictured) Mid Bronze Satin Nickel Black Electroplate

SHADE COLOUR

Snow (pictured)

Grey Clear


AVAILABLE FINISHES FITTING

Brass (pictured) Mid Bronze Satin Nickel Black Electroplate

SHADE COLOUR

Snow (pictured)

Grey Clear



STACKED

A harmonious convergence of rectangular prisms elegantly stacked, lighting upwards and downwards bestowing a bold ambiance upon any setting.

AVAILABLE FINISHES


FITTING

Satin Nickel Anodised Black

Brass Mid Bronze

Please visit articolostudios.com for finish references by collection.

WALL SCONCE



PENDANT







TRILOGY

Trilogy manifests contemporary sophistication of yesteryear, drawing from art deco imaginings with staggered rods, jewel-like cuff detailing and mouth-blown orbs.



Please visit articolostudios.com for finish references by collection.

HORIZONTAL WALL SCONCE



AVAILABLE FINISHES

FITTING

Brass (pictured) Mid Bronze Satin Nickel

Black Electroplate

SHADE COLOUR

Fizi

Snow (pictured) Tea

Frosted Tea Sea Blue

Frosted Sea Blue

Sea Green Frosted Sea Green

Spoti Black

Spoti White Scandi Smoke FITTING OPTIONS

6 ball 9 ball

12 ball (pictured)

WALL SCONCE



PENDANT



AVAILABLE FINISHES

FITTING

Brass (pictured) Mid Bronze Satin Nickel Black Electroplate

SHADE COLOUR

Fizi (pictured)

Snow

Tea Frosted Tea Spoti Black

Spoti White Scandi Smoke

AVAILABLE FINISHES

FITTING

Brass (pictured) Mid Bronze

Satin Nickel Black Electroplate

SHADE COLOUR

Fizi (pictured) Snow

Tea Frosted Tea

Spoti Black Spoti White

Scandi Smoke



Please visit articolostudios.com for finish references by collection.

HORIZONTAL PENDANT



AVAILABLE FINISHES

FITTING

Brass (pictured) Mid Bronze

Mid Bronze Satin Nickel

Black Electroplate

SHADE COLOUR

Fizi

Snow (pictured) Tea

Frosted Tea

Spoti Black Spoti White

Scandi Smoke

STARBURST PENDANT



AVAILABLE FINISHES

FITTING

Brass (pictured)

Mid Bronze Satin Nickel

Black Electroplate

SHADE COLOUR


Snow (pictured)

Tea

Frosted Tea Spoti Black

Spoti White

Scandi Smoke



TUBI

Tubi has a captivating sense of contemporary nostalgia reflective of the most impactful global design movements from mid-century onwards, with an alluring profile and gilded materiality.



Please visit articolostudios.com for finish references by collection.

PENDANT



AVAILABLE FINISHES

FITTING

Brass (pictured) Mid Bronze

Satin Nickel Black Electroplate

SHADE COLOUR

Snow (pictured)

Clear

Grey Smoke

WALL SCONCE



AVAILABLE FINISHES

FITTING

Brass Mid Bronze (pictured)


Satin Nickel Black Electroplate

SHADE COLOUR

Snow (pictured left) Clear (pictured right)

Grey Smoke





12:40

12:40 is a harmonious fusion of architectural design and lighting innovation. Unique to this collection is the ability to expertly tailor the finish of the 12:40 shade to match the wall finish creating a seamless sculptural element that blurs the line between art and ambient lighting.

With a range of bespoke applied finishes available, as well as travertine, alabaster, cast glass and exquisite Italian timber veneers, the 12:40 sconce is a symbol of refined architectural elegance.



AVAILABLE FINISHES

FITTING

Brass

Mid Bronze (pictured) Satin Nickel

Black Electroplate

SHADE COLOUR

Alabaster Travertine

Pale Veneer

Dark Veneer

Cast Glass (pictured)

Blank (to be custom finished on-site) Marmarino 'Stone' Natural White

Marmarino 'Fine' Natural White

Pressed Cement Charcoal

Pressed Cement Off White

Please visit articolostudios.com for finish references by collection.



12:40 COLLECTION Please visit articolostudios.com for finish references by collection.

WALL SCONCE





AVAILABLE FINISHES FITTING Brass Mid Bronze (pictured) Satin Nickel

Black Electroplate

SHADE COLOUR Alabaster (pictured) Travertine Pale Veneer Dark Veneer Cast Glass Blank (to be custom finished on-site) Marmarino 'Stone' Natural White Marmarino 'Fine' Natural White Pressed Cement Charcoal Pressed Cement Off White

AVAILABLE FINISHES FITTING Brass Mid Bronze (pictured) Satin Nickel Black Electroplate

WALL SCONCE

SHADE COLOUR Alabaster Travertine (pictured) Pale Veneer Dark Veneer Cast Glass Blank (to be custom finished on-site) Marmarino 'Stone' Natural White Marmarino 'Fine' Natural White Pressed Cement Charcoal Pressed Cement Off White

WALL SCONCE



AVAILABLE FINISHES FITTING Brass Mid Bronze (pictured) Satin Nickel Black Electroplate



WALL SCONCE



Mid Bronze (pictured)

FITTING


Satin Nickel

Black Electroplate

Brass

Alabaster Travertine Pale Veneer Dark Veneer (pictured) Cast Glass Blank (to be custom finished on-site) Marmarino 'Stone' Natural White Marmarino 'Fine' Natural White Pressed Cement Charcoal Pressed Cement Off White






OUTDOOR COLLECTION

Articolo Outdoor collections capture the design intention of our established body work through simplicity of form, materiality and an enduring aesthetic appeal, while being re-engineered to withstand outdoor environments.

The inherently sculptural forms and defining hallmarks of Articolo transcend seamlessly from indoor to outdoor spaces, creating atmospheric enhancement within organic and built exteriors, with subtlety, scale and sublime artisanal craftsmanship.





BALL The enduring design of Ball manifests through the simplicity of its hand-blown glass orbs.



AVAILABLE FINISHES

FITTING

Anodised Black

*Custom finishes available on request:

Anodised Light Grey
Dark Grey
Gun Metal
Light Brass
Dark Brass

SHADE COLOURS

Snow

Please visit articolostudios.com for finish references by collection.





Referencing a design language of earlier decades, Eclipse resonates with timeless contemporary clarity.





TALL WALL SCONCE



AVAILABLE FINISHES

FITTING

Anodised Black

 ${}^*Custom\ finishes\ available\ on\ request:$

Anodised Light Grey

Dark Grey Gun Metal

Light Brass

Dark Brass

SHADE COLOURS

2/3 Frosted Grey

2/3 Frosted Smoke

2/3 White and Clear

AVAILABLE FINISHES

FITTING

Anodised Black

*Custom finishes available on request:

Anodised Light Grey Dark Grey

Gun Metal

Light Brass Dark Brass

SHADE COLOURS

Grey Smoke


Drunken Emerald

2/3 Frosted Grey

2/3 Frosted Smoke (pictured)

2/3 White and Clear





FLOAT

Float evokes an inherent sense of refinement through its design cues of a bygone era.

AVAILABLE FINISHES

FITTING

Anodised Black

*Custom finishes available on request:

Anodised Light Grey

Dark Grey Gun Metal

Light Brass Dark Brass

SHADE COLOUR

Snow (pictured)

Drunken Emerald Smoke

Grey

Clear

LENS

Flat Globe

Please visit articolostudios.com for finish references by collection.

SHORT HOVER WALL SCONCE



TALL HOVER WALL SCONCE







Cocooned in perfect symmetry, Lumi reimagines a traditional coachman's light to reflect a timeless and refined simplicity of form.





LUMI EXTRA LARGE WALL SCONCE



AVAILABLE FINISHES

FITTING

Anodised Black

 * Custom finishes available on request: Anodised Light Grey

Dark Grey Gun Metal Light Brass

Dark Brass

SHADE COLOUR

Clear

Smoke (pictured)

Drunken Emerald INTERIOR SHADE COLOUR

White

Smoke (pictured) Frosted Smoke Grey Frosted Grey

Drunken Emerald

AVAILABLE FINISHES

FITTING Anodised Black

*Custom finishes available on request:

Anodised Light Grey Dark Grey Gun Metal

Light Brass Dark Brass

SHADE COLOUR Smoke (pictured)

Clear Grey





Moni is defined by its fluid form created using a handcrafted artisanal technique refined over generations.





MONI EXTRA LARGE WALL SCONCE



AVAILABLE FINISHES

FITTING

Anodised Black

*Custom finishes available on request:

Anodised Light Grey

Dark Grey

Gun Metal

Light Brass Dark Brass

SHADE COLOUR

Clear & White

AVAILABLE FINISHES

FITTING

Anodised Black

*Custom finishes available on request:

Anodised Light Grey Dark Grey

Gun Metal

Light Brass

Dark Brass

SHADE COLOUR

Clear & White





OCCHI

Occhi offers a bold contrast and nuanced light refraction from the gently tumbled face of its circular form.

AVAILABLE FINISHES

FITTING

Anodised Black

*Custom finishes available on request:

Anodised Light Grey Dark Grey

Gun Metal

Light Brass Dark Brass

SHADE COLOUR

Frost

Please visit articolostudios.com for finish references by collection.

OCCHI WALL SCONCE



OCCHI MAXI WALL SCONCE





SLIM

Slim reinterprets mid-century modernism in its architectural form and refined simplicity.

WALL SCONCE



XL WALL SCONCE



AVAILABLE FINISHES

FITTING

Anodised Black

 * Custom finishes available on request:

Anodised Light Grey

Dark Grey Gun Metal

Light Brass

Dark Brass

SHADE COLOUR

Snow

Grey

Clear Black Porcelain

Grey Porcelain (pictured)

Natural Porcelain

AVAILABLE FINISHES

FITTING

Anodised Black

*Custom finishes available on request:

Anodised Light Grey

Dark Grey Gun Metal

Light Brass

Dark Brass

SHADE COLOUR

Snow (pictured)

Clear





12:40 is a harmonious fusion of architectural design and lighting innovation. Unique to this collection is the ability to expertly tailor the finish of the 12:40 shade to match the wall finish creating a seamless sculptural element that blurs the line between art and ambient lighting.

With a range of bespoke applied finishes available, as well as travertine, alabaster, cast glass and exquisite Italian timber veneers, the 12:40 sconce is a symbol of refined architectural elegance.





WALL SCONCE



AVAILABLE FINISHES

Brass

Mid Bronze (pictured)

*Electrophoretic finish

SHADE COLOUR

Alabaster

Cast Glass (pictured)

AVAILABLE FINISHES

FILLIN

Mid Bronze (pictured)

*Electrophoretic finish


SHADE COLOUR

Alabaster

Cast Glass Travertine (pictured)








LIGHTING FINISHES

We collaborate with a close network of craftsmen and women whose skill and talent we deeply respect. Our love for the artisanal nature of materiality in its different forms from the nuances of mouth-blown glass to solid metals, ceramics, stone and leather, is reflected in the human element of generational artisans whose value cannot be replicated though mass production.


Together we uphold ideas, exploration, creativity and curiosity as a collective, with a unified vision that ensures each finished piece is testament to the many minds and hands that have interpreted Nicci's unique design language.













SPECIFICATIONS

Specification sheets are available for download on our website. Please locate the product you are interested in and simply download directly from the product page. CAD files are also available by request.

Care and warranty information is also available online.

ARTICOLOLIGHTING.COM







MELBOURNE
By Appointment
18 Willis Street
Richmond, VIC 3121
+61 (3) 8595 8011

NEW YORK
By Appointment

1123 Broadway, Suite 201
New York, NY 10010
+1 (646) 971 0065