

## NEBULAE

HORIZONTAL CHANDELIER

The Nebulae collection takes its name from the natural phenomena of interstellar clouds and their dynamic layered lighting effects.

The geometric machined forms coupled with the fluid glass discs create balance between the elements. Designed for use in larger open spaces, working in modular configurations, the Nebulae Horizontal Chandelier is inspired by the diffusion of natural light.

Available in several configurations (including a Vertical Chandelier) and several glass finishes, the Nebulae Horizontal Chandelier is both dynamic and sculptural in its linear form.

## **AVAILABLE FINISHES**









## **TECHNICAL**

MATERIAL ANODISED ALUMINIUM, GLASS

LAMPING 8.5W E27 LED, 806 LM, 2700K WARM WHITE

DIMMABLE.

SUPPLIED WITH AUS/NZ SALES (220-240V) ONLY (120V) E26 LAMP HOLDER SUPPLIED FOR NORTH

AMERICA/CANADA.

LED LIFESPAN 15,000 HRS

CONTROL PHASE CONTROL / NETWORK CONTROL DIMMABLE

DIMMING RANGE 10 - 100%. FOR OPTIMAL DIMMING PERFORMANCE WE RECOMMEND SOURCING A ROTARY OR PUSH BUTTON DIMMER WITH AN ADJUSTMENT DIAL CAPABLE OF SETTING THE DIMMING RANGE OF

THE FIXTURE.

CANOPY Ø120 X 30MM CEILING CANOPY (X2/3).

CIRCULAR LINISH AND ANODISED TO MATCH THE SPECIFIED FINISH OF NEBULAE.

MOUNTING HOLES TO SUIT STANDARD 4" JUNCTION

BOXES FOR THE US/CAN REGION.

IP RATING IP20 - FOR INDOOR USE ONLY

CERTIFICATION AU/NZ AS/NZS 60598.1, 60598.2.1

EU EN 60598.1, 60598.2.1

US/CAN ETL/UL 1598, CSA C22.2#250.0

PRODUCT CODES SKU

EG. NC23.G-FLU.A-WCH = NEBULAE 23 IN FLUTED CLEAR GLASS AND CHAMPAGNE ANODISED BODY - HORIZONTAL THREE HANGING CHANDELIER

NC.22.G-XXX.A-XXX NEBULAE 22 - HORIZONTAL DOUBLE CHANDELIER

NC.23.G-XXX.A-XXX. NEBULAE 23 - HORIZONTAL THREE HANGING

NC.24.G-XXX.A-XXX NEBULAE 24 - HORIZONTAL FOUR HANGING

NC.34.G-XXX.A-XXX. NEBULAE 34 - HORIZONTAL FOUR HANGING CHANDELIER - TRIPLE DROP

NC.35.G-XXX.A-XXX. NEBULAE 35 - HORIZONTAL FIVE HANGING CHANDELIER

TRIPLE DROP

FINISHES FOR ALL CONFIGURATIONS:

PACKAGING

GLASS: FLUTED CLEAR (G- FLU), BUBBLE BLACK (G-BBL), AND WHITE PEARL (G-PWH)

BODY: BLACK ANODISED (A-BLK) AND CHAMPAGNE

ANODISED (A-CHM)

DIMENSIONS VARIOUS - SEE DIMENSIONS ON FOLLOWING PAGE\*

WEIGHT NEBULAE 22 - 7KG / 15.4LB

NEBULAE 23 - 10KG / 22LB NEBULAE 24 - 13KG / 28.6LB

NEBULAE 34 - 15KG / 33LB NEBULAE 35 - 17.5KG / 38.5LB

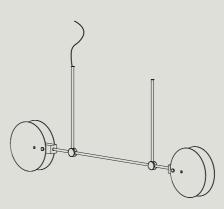
NEBULAE 22 / 23 / 24 - 75X50X25CM / 29.5X19.7X9.8" NEBULAE 34 / 35 - 145X45X25CM / 320X99.2X55.1"

PACKAGING WEIGHT NEBULAE 22 - 7KG / 15.4LB NEBULAE 23 - 10KG / 22LB

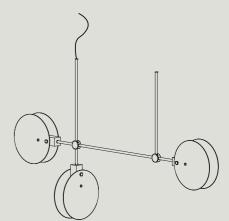
NEBULAE 24 - 13KG / 28.6LB NEBULAE 34 - 15KG / 33LB

NEBULAE 35 - 17.5KG / 38.5LB

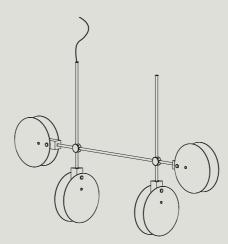
## DIMENSIONS



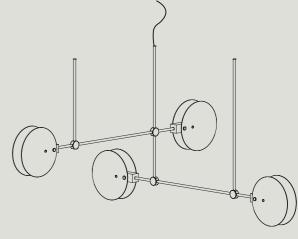
NC22 L1656 W 87 H 300\* L65.2" W 3.4" H 11.8"\* CEILING CANOPY SPACING L 678 / 26.7"



NC23 L 1656 W 300 H 600\* L 65.2" W 11.8" H 23.6"\* CEILING CANOPY SPACING L 678 / 26.7"

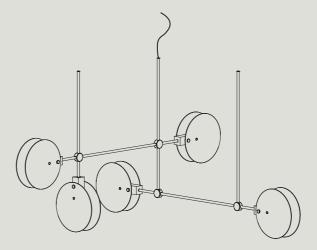


NC24 L1656 W 300 H 600\* L 65.2" W 11.8" H 23.6"\* CEILING CANOPY SPACING L 678 / 26.7"



23

NC34 L 1656 W 1656 H 600\* L 65.2" W 65.2" H 23.6"\* CEILING CANOPY SPACING L 678 / 26.7"



NC35 L1656 W1656 H 600\* L65.2" W 65.2" H 23.6"\* CEILING CANOPY SPACING L 678 / 26.7" 90°

<sup>\*</sup>Over Drop Height for each Nebulae Chandelier is customised to the individual space and FCL by client.